

0

JULY

SEPT

AUG

OCT

NOV

DEC

JAN

FEB

MAR

APR

JUNE

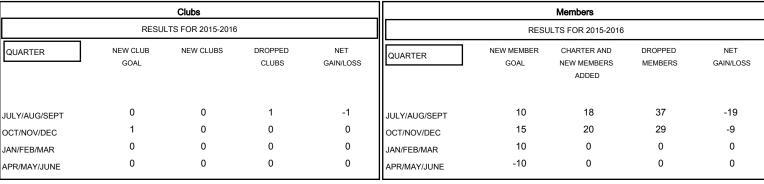
MAY


MONTHLY MEMBERSHIP PROGRESS REPORT

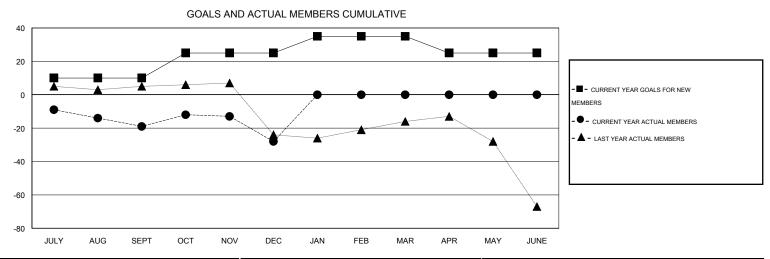
District 25 G

Results as of: 12/31/2015

GMT: THOMAS MATNEY LOCATION INDIANA GMT CA 1







DROPPED CLUBS: 1		17 CLUBS OF 51 ADDED 1 OR MORE NEW MEMBERS	GENDER DISTRIBUTION MALE 1,101 (74.29%)		
DROPPED MEMBERS			FEMALE	381 (25.71%)	
DECEASED	11	CHOK HERE FOR HEALTH			
CLUB CANCELLED	0	CLICK HERE FOR HEALTH ASSESSMENT DATA			307
OTHER	55		HEAD OF HOUSEHOLD		151
TOTAL	66		NON-HEAD OF HOUSEHOLD		156